E QX118 Specifications



FEATURES

- QX Companion Sub
- Installation Flexability

APPLICATIONS

Houses of worship, arenas, outdoor stadiums, performing arts venues, theaters and clubs

DESCRIPTION

The QX118 is the companion subwoofer for QX Series loudspeakers. Designed to extend the low frequency response of QX arrays to 30 Hz, this compact subwoofer features a high power 18" producing an exceptional amount of output. While the operating range is specified to 150 Hz when used with full-range QX products, the QX118 is capable of extended response to serve as an LF subsystem for MF/HF loudspeakers.

The barrier strip input connector for the QX118 has a second set of "loop thru" terminals for connecting an additional QX118.

Six year warranty.

18 INCH SUBWOOFER

See NOTES TABULAR L	DATA for details, half space = f_{i}	oor-mounted
CONFIGURATION	· · ·	
Subsystem:		
	Transducer	Loading
SUB	1×18 in cone	Vented
Operating Mode:		
	Amplifier Channels	External Signal Processing
Single-amp	LF	DSP w/1-way filter
PERFORMANCE		
Operating Range:	30 Hz to 150 Hz	
Nominal Beamwidth	1:	
Horz	360°	
Vert	360°	
Axial Sensitivity (SP	L):	
LF (whole space)	94 dB	30 Hz to 150 Hz
(half space)	100 dB	30 Hz to 150 Hz
Input Impedance (ol	hms)	
	Nominal	Minimum
LF	8	7.1 @ 150 Hz
High Pass Filter		
- High Pass	=>30 Hz, 24 dB/octave Butte	rworth
Accelerated Life Tes		
System LF	80 V	800 W @ 8 ohm
Calculated Axial Ou		
calculated Axial Ou	Average	Peak
LF (whole space)		129 dB
(half space)		135 dB
ORDERING DATA		
Description		Part Number
EAW QX118 18 inch S Optional Accessories		2035610
		2036437
Adapter Bracket QX BLK [ACC-ABQX] Weather Protection Shield OX BLK [ACC-WPSOX]		2036515
U-Bracket Horizontal		2036568
	- · · · · · · · · · · · · · · · · · · ·	

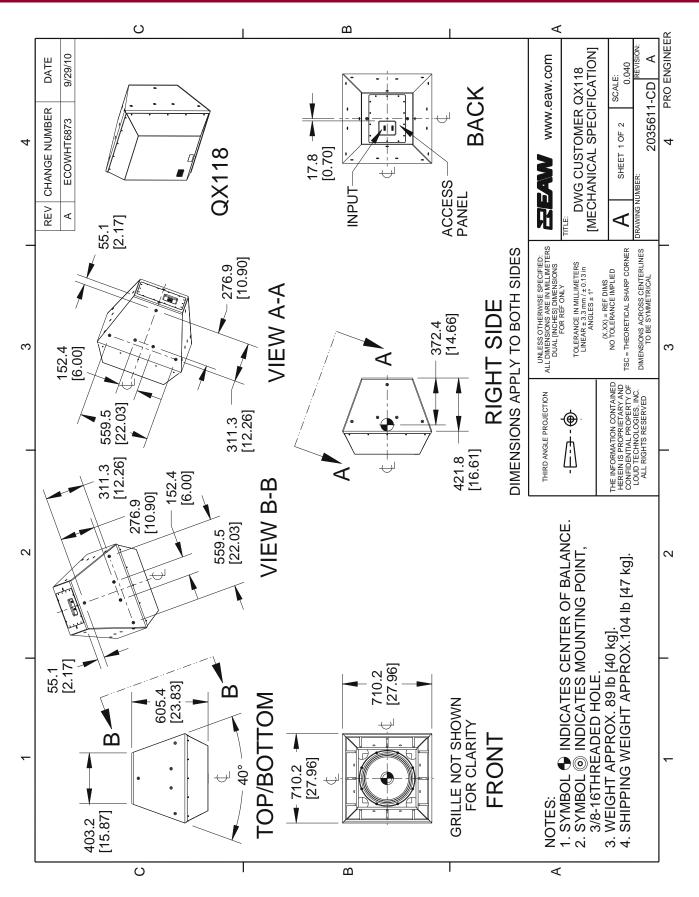


SYSTEM SPECIFICATION STANDARD

Eastern Acoustic Works • One Main Street • Whitinsville, MA 01588 • tel 800 992 5013 / 508 234 6158 • fax 508 234 8251 • www.eaw.com EAW products are continually improved. All specifications are therefore subject to change without notice. Part Number: RD0521 A00

Z QX118 Specifications

group • S



NOTE: This drawing has been reduced. Do not scale.

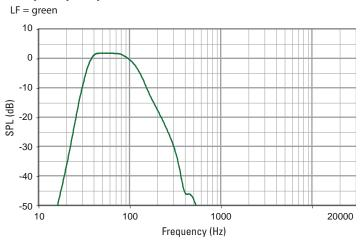
SYSTEM SPECIFICATION STANDARD

Eastern Acoustic Works • One Main Street • Whitinsville, MA 01588 • tel 800 992 5013 / 508 234 6158 • fax 508 234 8251 • www.eaw.com EAW products are continually improved. All specifications are therefore subject to change without notice. Part Number: RD0521 A00

PERFORMANCE DATA

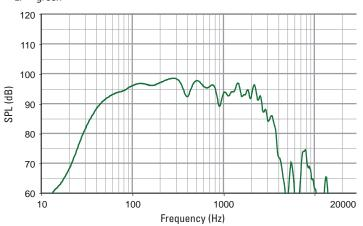
See NOTES GRAPHIC DATA for details

Frequency Response: Processed



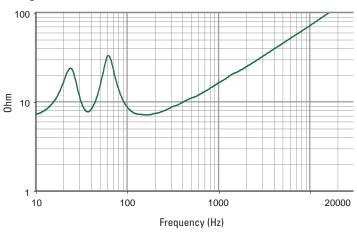


LF = green

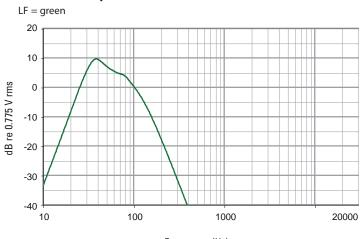








Processor Response



Frequency (Hz)

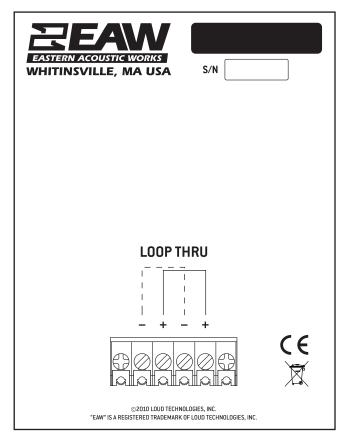


SYSTEM SPECIFICATION STANDARD

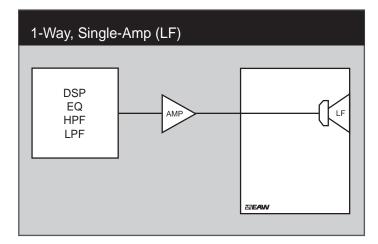
 Eastern Acoustic Works • One Main Street • Whitinsville, MA 01588 • tel 800 992 5013 / 508 234 6158 • fax 508 234 8251 • www.eaw.com

 EAW products are continually improved. All specifications are therefore subject to change without notice.
 Part Number: RD0521 A00

INPUT PANEL



SIGNAL DIAGRAM



EAW UX8800 Digital Signal Processor –or–
Integral Digital Signal Processing for NT products.
High Pass Filter for crossover –or–
Recommended High Pass Filter.
Low Pass Filter for crossover.
Low Frequency / Mid Frequency / High Frequency.
User Supplied Power Amplifier –or–
Integral Amplifier for NT products.
Passive LPFs, HPFs, and EQ integral to the loudspeaker.

NOTES

TABULAR DATA

- 1. Measurement/Data Processing Systems: Primary FChart: proprietary EAW software; Secondary Brüel & Kjær 2012.
- 2. Microphone Systems: Earthworks M30; Brüel & Kjær 4133
- 3. Measurements: Dual channel FFT; length: 32 768 samples; sample rate: 48 kHz; logarithmic sine wave sweep.
- 4. Measurement System Qualification (includes all uncertainties): SPL: accuracy +/-0.2 dB @ 1 kHz, precision +/-0.5 dB 20 Hz to 20 kHz, resolution 0.05 dB; Frequency: accuracy +/-1 %, precision +/-0.1
- Hz, resolution the larger of 1.5 Hz or 1/48 octave; Time: accuracy +/-10.4 µs, precision +/-0.5 µs, resolution 10.4 µs; Angular: accuracy +/-1°, precision +/-0.5°, resolution 0.5°.
- 5. Environment: Measurements time-windowed and processed to eliminate room effects, approximating an anechoic environment. Data processed as anechoic or fractional space, as noted.
- 6. Measurement Distance: 7.46 m. Acoustic responses represent complex summation of the subsystems at 20 m. SPL is referenced to other distances using the Inverse Square Law.
- 7. Enclosure Orientation: For beamwidth and polar specifications, as shown in Mechanical Specification drawing
- 8. Volts: Measured rms value of the test signal.
- 9. Watts: Per audio industry practice, "loudspeaker watts" are calculated as voltage squared divided by rated nominal impedance. Thus, these are not True Watt units of energy as defined by International Standard.
- 10. SPL: (Sound Pressure Level) Equivalent to the average level of a signal referenced to 0 dB SPL = 20 microPascals.
- 11. Subsystem: This lists the transducer(s) and their acoustic loading for each passband. Sub = Subwoofer, LF = Low Frequency, MF = Mid Frequency, HF = High Frequency.
- 12. Operating Mode: User selectable configurations. Between system elements, a comma (,) = separate amplifier channels; a slash (/) = single amplifier channel. DSP = Digital Signal Processor. IMPORTANT: To achieve the specified performance, the listed external signal processing must be used with EAW-provided settings.
- 13. Operating Range: Range where the processed Frequency Response stays within -10 dB SPL of the power averaged SPL within this range; measured on the geometric axis. Narrow band dips are excepted.
- 14. Nominal Beamwidth: Design angle for the -6 dB SPL points, referenced to 0 dB SPL as the highest level.
- 15. Axial Sensitivity: Power averaged SPL over the Operating Range with an input voltage that would produce 1 W at the nominal impedance; measured with no external processing on the geometric axis, referenced to 1 m.
- 16. Nominal Impedance: Selected 4, 8, or 16 ohm resistance such that the minimum impedance point is no more than 20% below this resistance over the Operating Range.
- 17. Accelerated Life Test: Maximum test input voltage applied with an EIA-426B defined spectrum; measured with recommended signal processing and Recommended Protection Filter.
- 18. Calculated Axial Output Limit: Highest average and peak SPLs possible during the Accelerated Life Test. The Peak SPL represents the 2:1 (6 dB) crest factor of the Life Test signal.
- 19. High Pass Filter: This helps protect the loudspeaker from excessive input signal levels at frequencies below the Operating Range.

GRAPHIC DATA

1. Resolution: To remove insignificant fine details, 1/12 octave cepstral smoothing was applied to acoustic frequency responses and 1/3 octave cepstral smoothing was applied to the beamwidth and impedance data. Other graphs are plotted using raw data.

2. Frequency Responses: Variation in acoustic output level with frequency for a constant input signal. Processed: normalized to 0 dB SPL. Unprocessed inputs: 2 V (4 ohm nominal impedance), 2.83 V (8 ohm nominal impedance), or 4 V (16 ohm nominal impedance) referenced to a distance of 1 m.

- 3. Processor Response: The variation in output level with frequency for a constant input signal of 0.775 V = 0 dB reference.
- 4. Beamwidth: Average angle for each 1/3 octave frequency band where, starting from the rear of the loudspeaker, the output first reaches -6 dB SPL referenced to 0 dB SPL as the highest level. This method means the output may drop below -6 dB SPL within the beamwidth angle.

5. Impedance: Variation in impedance magnitude, in ohms, with frequency without regard to voltage/current phase. This means the impedance values may not be used to calculate True Watts (see 9 above).

6. Polar Data: Horizontal and vertical polar responses for each 1/3 octave frequency band 100 Hz to 16 kHz or Operating Range.





Eastern Acoustic Works • One Main Street • Whitinsville, MA 01588 • tel 800 992 5013 / 508 234 6158 • fax 508 234 8251 • www.eaw.com EAW products are continually improved. All specifications are therefore subject to change without notice. Part Number: RD0521 A00